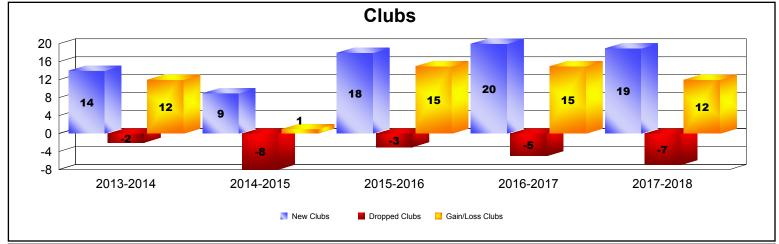
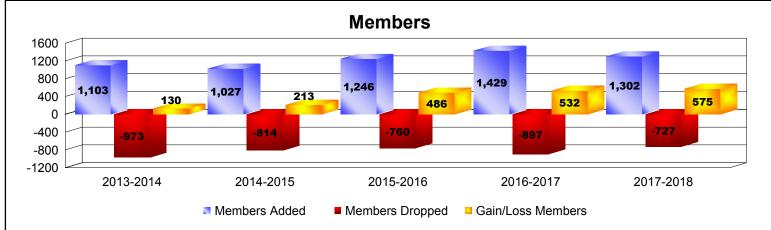
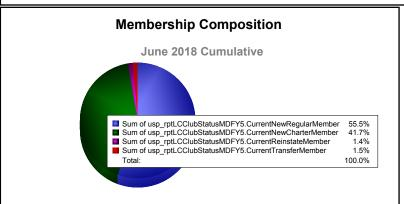
Multiple District E

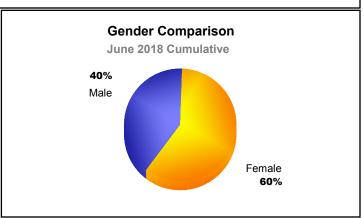
As of June 2018 Cumulative

Year	New Clubs	Dropped Clubs	Gain/ Loss Clubs	New Members	Charter Members	Reinstate Members	Transfer Members	Total Member Added	Total Members Dropped	Gain/ Loss Members
2013-2014	14	-2	12	498	469	110	26	1103	-973	130
2014-2015	9	-8	1	697	269	38	23	1027	-814	213
2015-2016	18	-3	15	747	456	30	13	1246	-760	486
2016-2017	20	-5	15	842	526	22	39	1429	-897	532
2017-2018	19	-7	12	722	543	18	19	1302	-727	575
Average	16	-5	11	701	453	44	24	1221	-834	387









MBR0065 Page 1 of 1 12/7/2018 1:22:54PM